

PERCY®

PRESSURE BALANCE TUB/SHOWER VALVE TRIM WITH DIVERTER



- Cast brass valve with built-in check stops
- Ceramic disc valve cartridge
- · Adjustable hot limit safety stop
- Pressure balance cartridge maintains constant output temperature in response to changes in relative hot and cold supply pressures
- Integral diverter
- · Concealed mounting hardware
- Red and Blue (hot/cold) indicator markings

CODES AND STANDARDS

Meets or Exceeds ASME A112.18.1/CSA B125.1/ASSE 1016

AVAILABLE FINISHES

Polished Chrome Brushed Nickel

FINISH CODE

100 144

DESCRIPTION

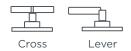
Pressure Ballance Tub/Shower Trim

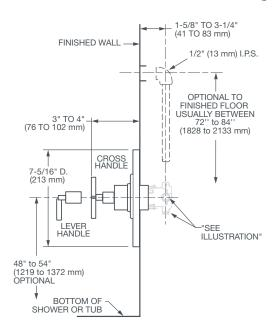
- Cross Handle
- Lever Handle (ADA only)

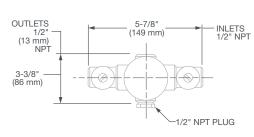
Pressure Balance Tub/Shower Rough Valve (required component)

PRODUCT NUMBER

D35105640RB.XXX D35105600RB.XXX D35000600.191







THREADED INLETS (STOPS)

IMPORTANT: These measurements are subject to change or cancellation. No responsibility is assumed for use of superseded or voided pages.

PART OF LIXIL